

air pollution control district santa barbara county

### 2019 ANNUAL AIR QUALITY REPORT

#### Board of Directors Santa Barbara County Air Pollution Control District

Our Mission: To protect the people and the environment of Santa Barbara County from the effects of air pollution.

Aeron Arlin Genet Director / APCO

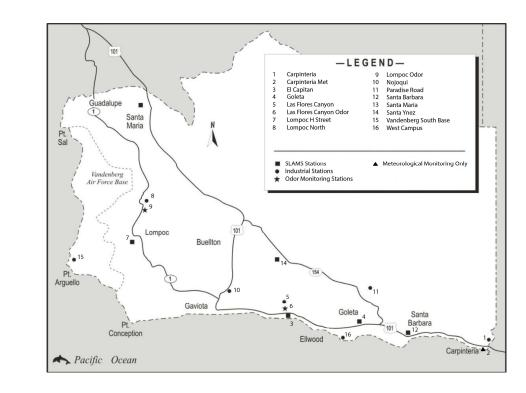
Joel Cordes/Principal Monitoring Specialist October 15, 2020



## SANTA BARBARA COUNTY AIR MONITORING STATIONS 2019 BY THE NUMBERS

#### **16 Stations**

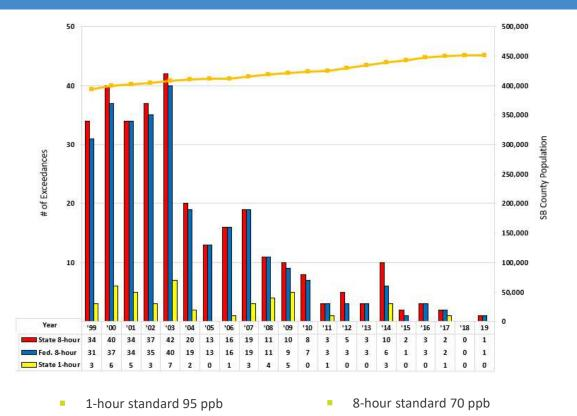
- 9 O<sub>3</sub>
- 7 NO<sub>2</sub>
- 3 SO<sub>2</sub>
- 3 CO
- 2 Hydrocarbon
- 2 H<sub>2</sub>S
- 5 PM<sub>10</sub>
- 4 PM<sub>2.5</sub>



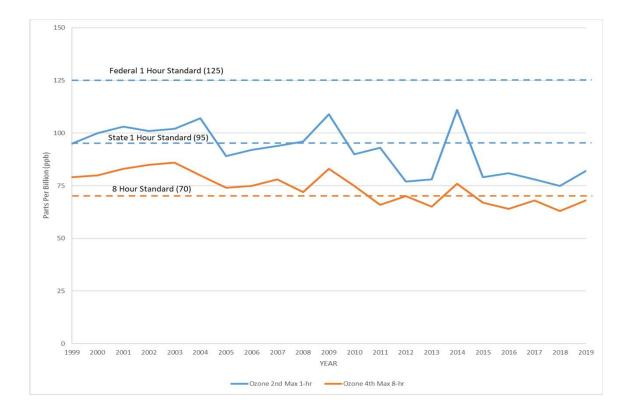
- 16 Wind and Temperature locations
- 8 Portable monitor deployments
- 1 Special Purpose PM monitor
- 36 low cost sensors
- 3 Stations shutdown

# AIR QUALITY STANDARDS – OZONE

- 1 Day Exceeding the Federal and State 8-hour O<sub>3</sub> Standards
- 0 Days Exceeding the State 1hour standard
- Locations
  - Las Flores Canyon
  - Carpinteria
  - Paradise Road

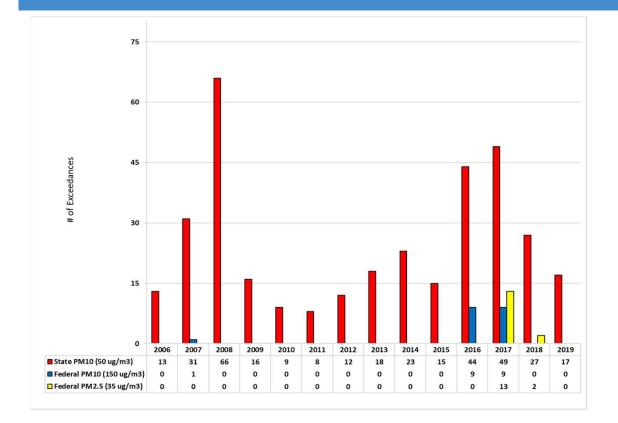


# **OZONE TRENDS**



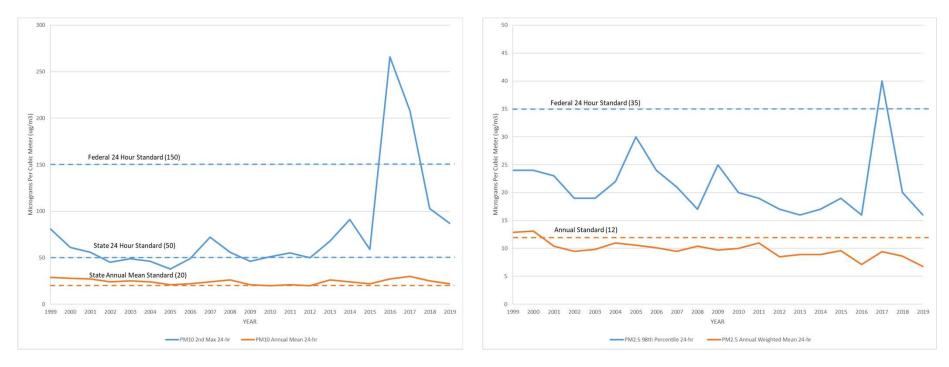
4

## AIR QUALITY STANDARDS - PM



- 17 Days Exceeding the State PM<sub>10</sub> Standard
- 0 Days Exceeding the Federal PM<sub>10</sub> Standard
- 0 Days Exceeding the Federal PM<sub>2.5</sub> Standard
- Locations
  - Santa Maria 16 days
  - Lompoc H 3 Days
  - Las Flores Canyon 4 Days
  - Santa Barbara 4 Days
  - Goleta 2 Days

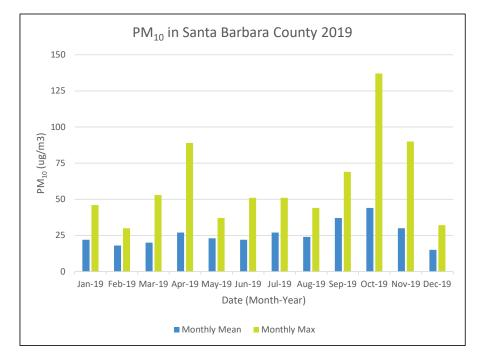
# PARTICULATE MATTER TRENDS

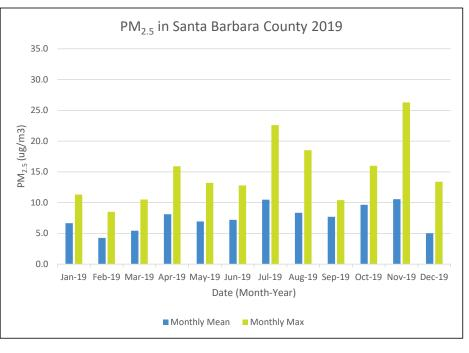






## SEASONAL PARTICULATE MATTER

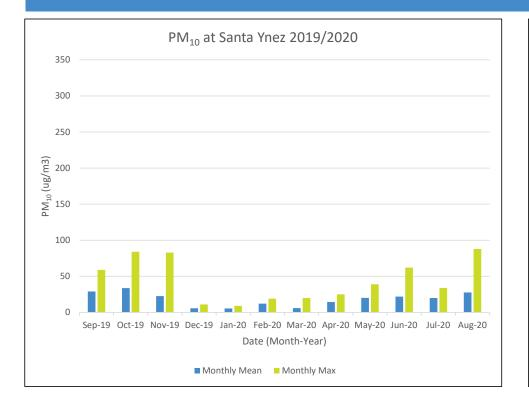


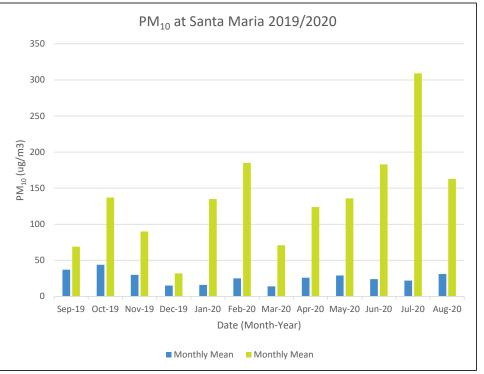


 $\mathsf{PM}_{10}$ 

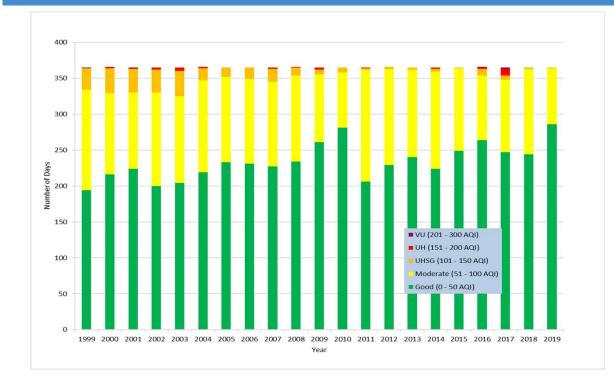
PM<sub>2.5</sub>

# PM<sub>10</sub> MONITOR IN SANTA YNEZ





# AIR QUALITY INDEX



- 286 Good Days
- 78 Moderate Days
- 1 Unhealthy for Sensitive Groups Day
- 0 Days Unhealthy and above

# SUMMARY

- A relatively clean year for Ozone
  - One exceedance day at 3 locations, hot stagnant conditions
- PM<sub>10</sub> lower than the prior 3 years but still saw 17 exceedances
  - High wind events
  - Some smoke from wildfires
- PM<sub>2.5</sub> also lower than prior 3 years with no exceedances
- No exceedance of NO<sub>2</sub>, SO<sub>2</sub>, and CO standards



# CONTACT INFORMATION

#### Joel Cordes

#### **Principal Monitoring Specialist**

(805) 961-8816

CordesJ@sbcapcd.org



air pollution control district santa barbara county

11